

Cancer Burden in Belgium: the good, the bad, (the grey) and the ugly

Cancer in Children and Adolescents

Nancy Van Damme 10/12/2015



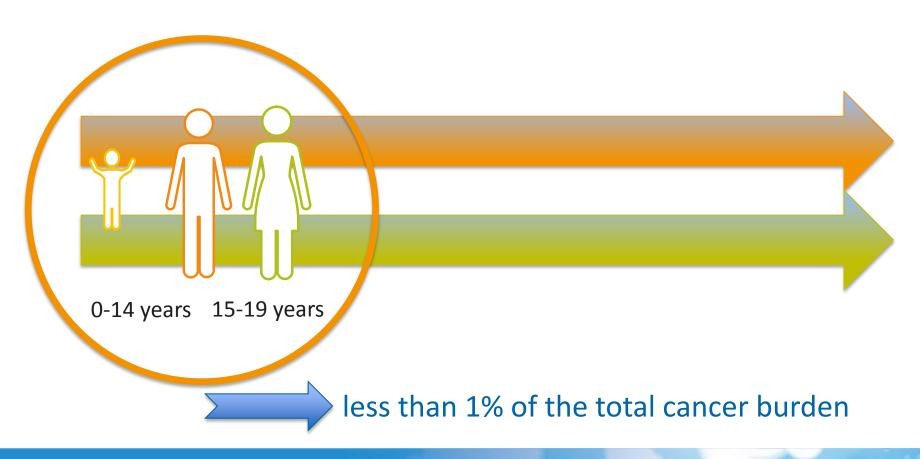
# Cancer in Children and Adolescents (1) Life Expectation 79 years 84 years



# **Cancer in Children and Adolescents (2)**

Belgian Cancer Registry

- Emotionally loaded
- Rare disease





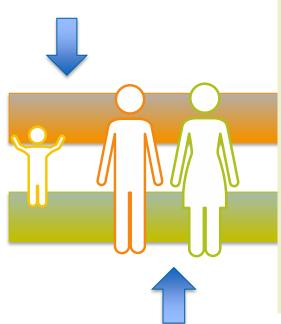
## Cancer in Children and Adolescents (3)



Incidence year 2013

405 new cases

M/F = 1.2





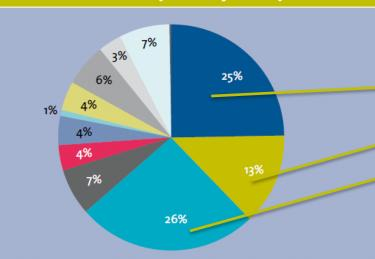
Incidence year 2013 179 new cases M/F = 1



# **Cancer in Children and Adolescents (4)**







Belgium, 2009-2013

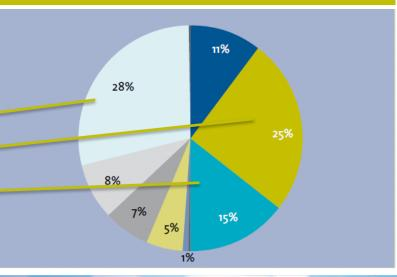
#### Most frequent (64%):

- Leukaemia
- Lymphoma
- Brain tumours

### Most frequent (68%):

- Carcinoma
- Lymphoma
- Brain tumours

#### Adolescents (15-19 years)

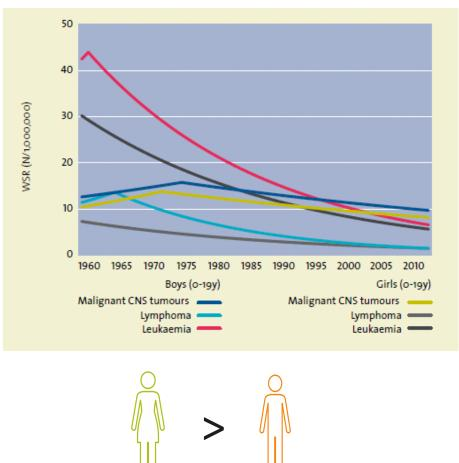




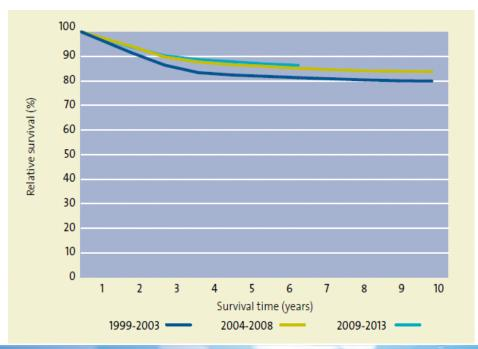
# Cancer in Children and Adolescents (5)



#### Since the 1960's, mortality rates have dramatically declined



#### Improved survival rate for children





# **Quality of Life for Survivors of Childhood Cancer**



#### ... but not without a cost



'Late' effects (≤ 90% of survivors)

Reproductive complications

Set up a database containing information on the patient's medical history, cancer diagnosis, cancer treatment(s) and acute and late toxicities

Cardiovascular problems

Secondary cancers







# Take home messages



- Childhood cancer is a rare disease
- Survival
- Mortality \( \square\)
- ... but not without a cost

